

We are proud to be partners with the Ministry of Education for over 20 years

World Vision Jerusalem - West Bank - Gaza's work with MoE in FY20



COVID-19 Response in schools	\$981,927	protective supplies and renovation in WASH
Kindergartens	61 10	KGs supported with Learning Roots program new KGs opened with the MoE the past year
	69	refurbished counseling rooms
Student Parliaments	1 1	student parliament (SP) manual handed over to MoE unified SP with child-centered research
Solar Panels	22	schools received solar panels in Area C
Environmental Interventions	36	schools received environmental interventions
Spendings on school activities	\$687,178 \$372,132	in refurbishment work in soft activities



Summary of Most Concerning Baseline Findings



Last year, 1,097 beneficiary children, aged 4-6 years attending kindergarten, and their parents were surveyed using International Development and Early Learning Assessment (IDELA) tool.

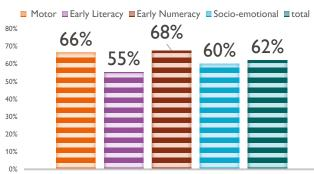
60% of children of household

reported having any adult reading books or viewing pictures with children

62%

of children aged 4-6 developmentally on track

PERCENTAGE OF CHILDREN ON TRACK IN EACH DOMAIN



Engagement with children at 9 stimulation domains such as playing with children, taking them out, reading to them, etc. comes mainly from mothers vs. fathers

> 62% to 7% **Mothers**

55%

of children aged 4-6 developmentally on track in early literacy

Areas with lowest number of children on track

50% Central South South Salfit

54%

60%

of beneficiary caregivers show appropriate knowledge and positive attitude towards promoting learning among pre-school children

40%

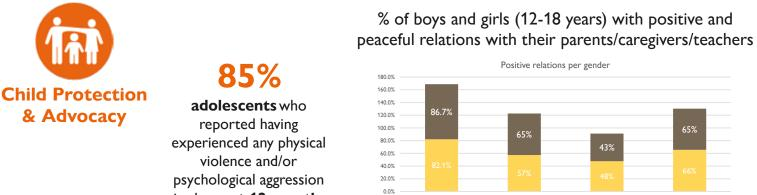
of surveyed beneficiary caregivers actually promote learning for pre-school children, also statistically associated with parental education and family income in linear pattern

Pre-school child development improves with the increasing level of maternal education and with the caregivers' engagement level with children.

Caregivers with higher education and sufficient income show better knowledge and attitude towards promoting learning compared with caregivers with lower education level and insufficient income.



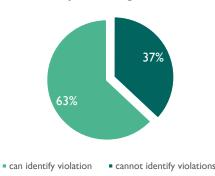
Summary of Most Concerning Baseline Findings



% of youth who can identify a child rights violation

parents

Can identify CR violation issues per gender **JWG** averages 80% 70% 60% 50% 44% 40% 30% 20% 28% 10% 0% % of youth who can identify CR violation issues (children who correctly responded to all 6 questions) ■ male ■ female



peers

male female

faith leaders

teachers

More children reported experienced psychological punishment

Areas with **Highest Reports** of Violence

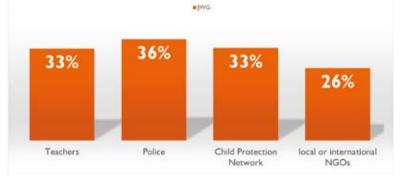


Physical Punishment almost double among males **65% 37%**

Girls

How would you rate their services in the field of child protection? (% of adolescents who rated services as 4 = good or 5 = very good)

Boys



Many parents do not have enough knowledge of reporting channels beyond police. Only



in the past 12 months



Our goal is that boys and girls in the oPt have improved resilience, live in a nurturing environment and have hope for the future.

- SO 1. Children, especially the most vulnerable, are cared for and protected in families, in communities, and in the country.
- SO 2. Boys and girls are able to meet their full potential and become active citizens.

