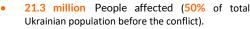
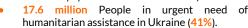


Ukraine Crisis Response | October 2023 Fact Sheet

The conflict in Ukraine on 24th of Feb 2022 has caused the world's fastest growing displacement crisis since World War II, leaving at least:





- 5.8 million Refugees from Ukraine recorded across Europe (14%).
- 3.7 million Internally displaced people (9%).
- 4.6 million Returnees (11%).
- The current population of Ukraine is 36,7 million, a 7.45% decline from 2022 (43.5 million).
- WV has reached 5.6% of people in urgent need in Ukraine (2.7% of current population in Ukraine).

Ukraine Crisis Response Goal



Deliver inclusive, need driven humanitarian assistance to refugees, IDPs and the most vulnerable children and their families in Ukraine, Romania, Moldova and Georgia.

UCR Strategic Objectives



Deliver life-saving in-kind and cash assistance to meet Nurture a protective environment for Children and their

families to promote good psychosocial well-being and



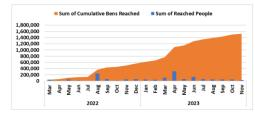
learning;

Improve access to livelihood opportunities through skills development and provision of targeted support;



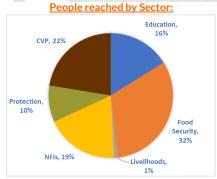
Improve partners capacity to prepare and respond to

World Vision Presence^{*}





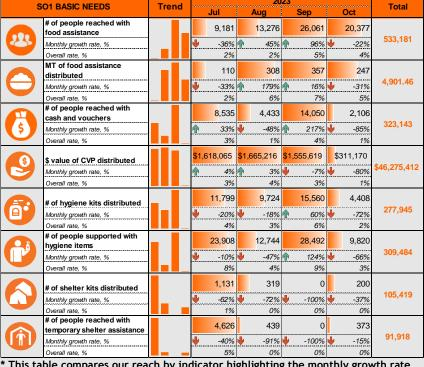




World Vision UCR:

- Operates in 24 regions in Ukraine, 18 in Romania, 34 in Moldova, and 4 in Georgia.
- October reporting period in a glance:
 - √ children reached accounted for 49% of the overall people reached;
 - √ 32,739 people reached across UCR, which accounts to 2.1% of the overall people reached to date:
 - √ Ukraine 26,191 (39%) of which are children);
 - ✓ Moldova 2.788 (38%) are children);
 - ✓ Romania 1.546 (63%) are children);
- ✓ Georgia <mark>2,214</mark> (<mark>92%</mark> are children).
- All the countries have surpassed the original 2year response plan targets.

Ukraine Crisis Response Achievements as of October 31st, 2023



* This table compares our reach by indicator highlighting the monthly growth rate (%) and also looking at the overall reach rate (%) each month to date.

\$ Overall UCR Cash Distributed - \$46,767,984 # of People reached with Cash - 330,319

SO2 PROTECTIVE ENVIRONMENTS		Trend	2023					Total	
SO2 PROTECTIVE ENVIRONMENTS		Heliu	Jul		Aug		Sep	Oct	Total
	# of service hubs established and supported			0	O		2	2	400
iiii	Monthly growth rate, %		.	-100%	Χ		X	→ 0%	139
	Overall rate, %			0%	0%		1%	1%	
8	# of children supported with child			5,701	17.043		1.377	3,748	80,536
	protection programming					ļ			
	Monthly growth rate, %		Ψ	-35%	199%		-92%	172%	
	Overall rate, %			7%	21%		2%	5%	
3	# of people benefiting from			8,389	4,414		1,933	6,918	98,676
	MHPSS activities					.			
	Monthly growth rate, %		. 	-9%		· • · · · · · ·	-56%	258%	
	Overall rate, %			9%	4%	-	2%	7%	
(i)	# of child protection kits distributed			0	579	0	0	0	1,393
				X	Х	·	X	X	
	Monthly growth rate, %						~~~~~	·	
	# of people trained in protection		_	0%	42%		0%	0%	
深	issues			68	551		158	820	5,795
	Monthly growth rate, %			-91%	1 710%	<u>.</u>	-71%	· 419%	
	Overall rate, %		. Y	1%			3%	14%	
	# of children benefitting from								251,078
	education programming	_		2,892	4,345		1,546	422	
	Monthly growth rate, %		J	-37%	\$\frac{1}{2}\$ \$50\text{\text{\text{6}}}\$ \$\left(\frac{1}{2} \) \$\left(\frac{1} \) \$\left(\frac{1}{2} \) \$\l	J.	-64%	⊸ -73%	
	Overall rate, %			1%	2%		1%	0%	
	# of education kits distributed			1,636	620		955	0	11,196
	Monthly growth rate, %		•	182%	<u></u> -62%	•	54%	⊎ -100%	
	Overall rate, %			15%	6%	1	9%	0%	
	# People reached through Cash								7,176
	for Protection outcomes			745	1,472		610	407	
	Monthly growth rate, %		•	-55%	98%	•	-59%	↓ -33%	
	Overall rate, %			10%	21%		9%	6%	
(5)	\$ value of cash for protection			20.072	70.070		20 055	25 724	\$492,572
	distributed			28,073	72,279		28,955	35,731	
	Monthly growth rate, %		ψ	-87%	157%	•	-60%	1 23%	
	Overall rate, %			6%	15%		6%	7%	

SO3 LIVELIHOODS		Trend		Total			
		rrenu	Jul	Aug	Sep	Oct	TOTAL
	ople provided with ods support services		1,035	131	817	206	40.205
Monthly !	growth rate, %		1%	 -87%	-21%	♠ 57%	10,395
Overall re	ate, %		10%	1%	8%	2%	

SO4 LOCAL PARTNERSHIP



Number of WV UCR Partners Engaged (for October 2023):

UCR: 28 NGO/ 5 INGO Ukraine: 13 NGO/ 4 INGO Romania: 6 NGO Moldova: 9 NGO / 1 INGO



Share of WVUCR Field Budget Allocated to National and International NGO, %:

Ukraine: 54.7% Romania: 22.1% UCR: 35.3% Moldova: 17.8%

US \$67.3 M **Pipeline Funding**

Secured Funding

Funding

US \$208.4 M



Number of partner staff reached with humanitarian context awareness and training activities: Ukraine: 95 Romania: 4 Moldova: 135

US \$105.9 M **Actual Spending**