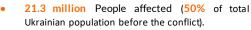
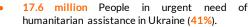
Ukraine Crisis Response | December 2023 Fact Sheet

The conflict in Ukraine on 24th of Feb 2022 has caused the world's fastest growing displacement crisis since World War II. leaving at least:





- 6.0 million Refugees from Ukraine recorded across Europe (14%).
- 3.7 million Internally displaced people (9%).
- 4.6 million Returnees (11%).
- The current population of Ukraine is 36,7 million, a 7.45% decline from 2022 (43.5 million).
- WV has reached 5.7% of people in urgent need in Ukraine (2.8% of current population in Ukraine).

Ukraine Crisis Response Goal



Deliver inclusive, need driven humanitarian assistance to refugees, IDPs and the most vulnerable children and their families in Ukraine, Romania, Moldova and Georgia,

UCR Strategic Objectives



Deliver life-saving in-kind and cash assistance to meet Nurture a protective environment for Children and their

families to promote good psychosocial well-being and



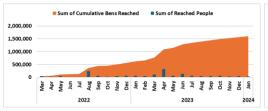
learning.

Improve access to livelihood opportunities through skills development and provision of targeted support.



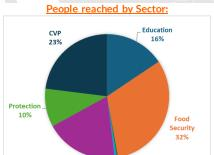
Improve partners capacity to prepare and respond to the humanitarian context.

World Vision Presence*










World Vision UCR:

- December reporting period in a glance:
 - ✓ children reached accounted for 48% of the overall people reached:
 - ✓ 38,362 people reached across UCR, which accounts to 2.4% of the overall people reached to date;
 - ✓ Ukraine 23.078 (40%) of which are children);
 - ✓ Moldova 8,902 (46%) are children);
- ✓ Romania 4,811 (51% are children);
- Georgia 1,571 (82% are children).
- All the countries have surpassed the original 2year response plan targets.

Ukraine Crisis Response Achievements as of December 31st, 2023



\$ Overall UCR Cash Distributed - \$54,307,746 # of People reached with Cash - 380,257

SO2 PROTECTIVE ENVIRONMENTS		Trend		2023				
				Sep	Oct	Nov	Dec	Total
(iiii)	# of service hubs established and			2	2	4	7	150
	supported		Į,					
	Monthly growth rate, %			X	·····	100%	7 75%	
	Overall rate, %		=+	1%	1%	3%	5%	
B	# of children supported with child protection programming	11	Ш	1,377	3,748	3,485	5,064	89,096
	Monthly growth rate, %		Į,	-92%	172%	<u> </u>	♠ 45%	
	Overall rate, %			-92% T 2%	112%	-170 4%	T 45%	
	# of people benefiting from		-	270	470	470	076	
3	MHPSS activities			1,933	6,918	4,983	4,137	107,796
	Monthly growth rate, %		_ [-56% 🛊	258%	↓ -28%	↓ -17%	
	Overall rate. %			2%	6%	5%	4%	
	# of child protection kits		_					1,393
	distributed			0	0	0	0	
	Monthly growth rate, %		ľ	Χ	Χ	Х	Х	
	Overall rate, %		- 1	0%	0%	0%	0%	
	# of people trained in protection	1		158	820	169	105	6,065
	issues		ı,	130	020			
	Monthly growth rate, %			-71% 👚	419%	 -79%	 -38%	
	Overall rate, %			3%	14%	3%	2%	
	# of children benefitting from			1,558	543	1,770	434	253,469
	education programming						·	
	Monthly growth rate, %		×	-64%	-65%	•••••••	}	
	Overall rate, %		_	1%	0%	1%	0%	
	# of education kits distributed			955	0	1,033	1,022	13,251
	Monthly growth rate, %		A	54%	-100%	♠ 8%	<u> </u>	
	Overall rate, %		ll"	7%	0%	8%	8%	
	# People reached through Cash			610	407	1,151	1,555	9,882
	for Protection outcomes			610	407	1,151	1,555	
	Monthly growth rate, %			-59% 🦊	-33%	183%	35%	
	Overall rate, %			6%	4%	12%	16%	
# S	\$ value of cash for protection			28,955	35,730	42,081	67,675	\$602,327
	distributed							
	Monthly growth rate, %			-60% 🚹	23%	18%	n 61%	
	Overall rate, %		=	5%	6%	7%	11%	
		Trend			Total			
		Trend		Sep	Oct	Nov	Dec	rotai
	# of people provided with			805	186	359	164	10,187
	livelihoods support services		~~~					
	Monthly growth rate, %		1	554% 🖖	-77% 🚹	93%	-54%	

* This table compares our reach by indicator highlighting the monthly growth rate (%) and also looking at the overall reach rate (%) each month to date.

SO4 LOCAL PARTNERSHIP



Number of WV UCR Partners Engaged (for December 2023):

Ukraine: 10 NGO Romania: 6 NGO UCR: 24 NGO Moldova: 8 NGO 3 INGO 0 INGO 1 INGO 4 INGO 1 MoU 11 MoU 1 MoU 13 MoU



Share of WVUCR Field Budget Allocated to National and International NGO, %:

Romania: 22% Moldova: 18% **UCR: 36%**



Number of partner staff reached with humanitarian context awareness and training activities: Ukraine: 380 Romania: 5 Moldova: 245 UCR: 630



Funding

US \$221.9 M **Secured Funding**

US \$16.9 M **Pipeline Funding**

US \$103.9 M

Actual Spending