

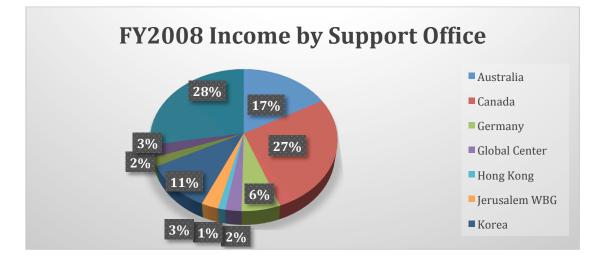
## World Vision Jerusalem-West Bank-Gaza Financial overview Fiscal year 2008

## FY08 Income and Expenditure

Total income for the year 2008 is US \$9,527,023. The total annual expenditure for World Vision JWG in FY2008 was US \$8,968,772. Breakdown of costs include 20% in management support costs and 80% in programme costs.

#### Income by Support Office

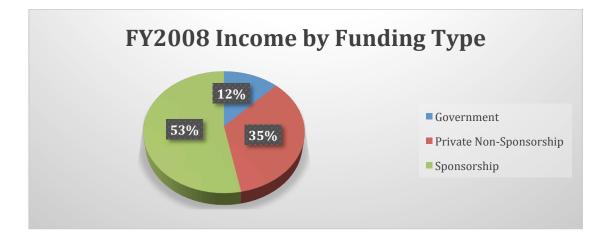
		Income	
Support Office	2	FY2008, in	
		US\$	
Australia		1,622,400	17%
Canada		2,590,506	27%
Germany		582,467	6%
Global Center		240,302	3%
Hong Kong		111,355	۱%
Jerusalem WBG		256,255	3%
Korea		1,033,303	11%
New Zealand		500	0%
Taiwan		187,851	2%
United Kingdom		272,133	3%
United States		2,629,951	28%
	Total	9,527,023	





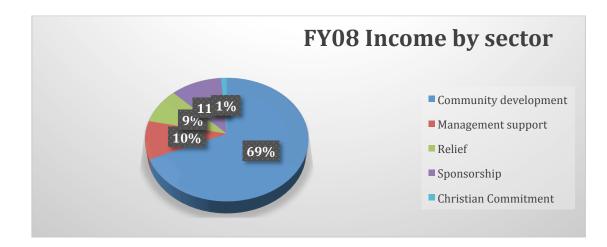
# Income by Funding Type

Funding Type	Income FY2008, in US\$	
Government	1,156,714	12%
Private Non-Sponsorship	3,309,808	35%
Sponsorship	5,060,501	53%
Total	9,527,023	



## Income by sector/ministry type

Community development	6,514,497	68%
Management support	950,545	10%
Relief	883,364	<b>9</b> %
Sponsorship	1,058,617	11%
Christian Commitment	120,000	1%
Total	9,527,023	



Financial overview for FY2008 for public use \*\*No annual review produced this year\*\*