

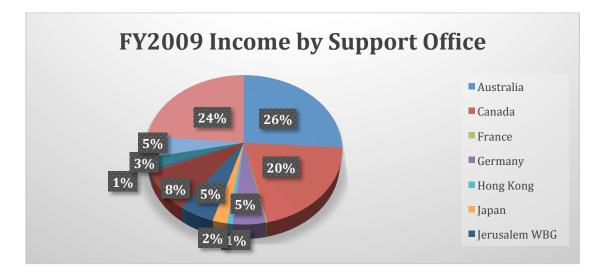
World Vision Jerusalem-West Bank-Gaza Financial overview Fiscal year 2009

FY09 Income and Expenditure

Total income for the year 2009 is US \$11,836,500. The total annual expenditure for World Vision JWG in FY2009 was US \$10,606,189. Breakdown of costs include 19% in management support costs and 81% in programme costs.

Income by Support Office

Support Office		FY2009, in	
		US\$	
Australia		3,081,098	26%
Canada		2,424,456	20%
France		20,000	0%
Germany		585,201	5%
Hong Kong		100,000	1%
Japan		257,640	2%
Jerusalem WBG		640,352	5%
Korea		1,002,911	8%
Singapore		I 4,508	0%
Switzerland		63,65 I	۱%
Taiwan		296,490	3%
Thaliand		5,000	0%
United Kingdom		554,735	5%
United States		2,790,458	24%
	Total	11,836,500	

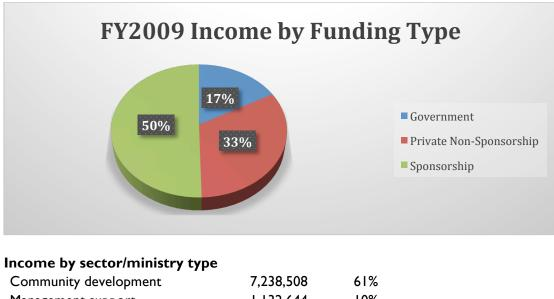


Financial overview for FY2009 for public use **No annual review produced this year**

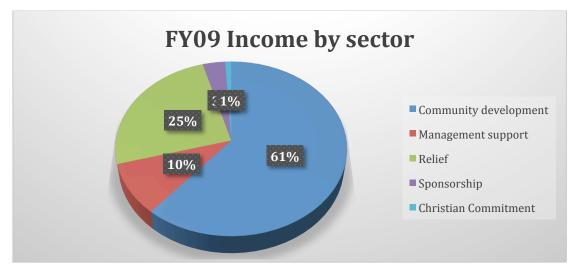


Income by Funding Type

Funding Type		Income FY2009, in US\$	
Government		2,013,381	17%
Private Non-Sponsorship		3,853,605	33%
Sponsorship		5,969,514	50%
	Total	11,836,500	



Total	11,836,500	
Christian Commitment	108,686	۱%
Sponsorship	408,245	3%
Relief	2,948,417	25%
Management support	1,132,644	10%



Financial overview for FY2009 for public use **No annual review produced this year**